

### PILOTdrive-1 MKII touch panel user guide

Max Output Power: 192W/384W(12V/24V)

• Working Temperature: -20°C~55°C

Dimensions: L86×W86×H36(mm)

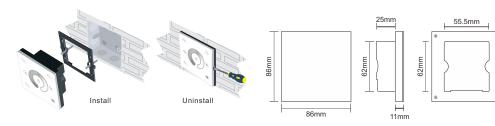
• Weight(N.W): 190g



## Technical Specs:

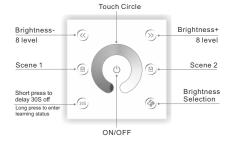
- Input Voltage: DC12V-24V
- Load Current: 4A×4CH Max 16A
- Grey Scale Level: 4096×4
- Dimming Range: 5%-100%

## Installation:



Kev Functions:

CE



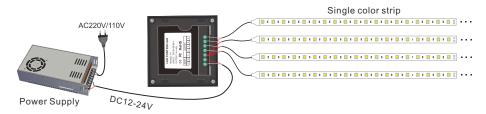


※ Long press <sup>(1)</sup> to turn on/off the buzzer.

💥 Short press 🗎 to call scene, long press 🗎 to save scene.

 $\times$  Hold the  $\langle \! \langle \! \rangle \! \rangle$ ,  $\langle \! \rangle \! \rangle$  keys for 2 second, the controller will restore defult and restart automaticallly.

# Wiring Diagram:



## Kindly Reminde:

#### Power Source Selection:

Power source must be DC constant voltage type of power supply. Due to the efficient output in some power supplies are only 80% of total, so please select at least 20% higher output power supply than the consumption of LED lights.

Green Block:



-1-

-2-